

GMT MONTHLY MEMBERSHIP PROGRESS REPORT

Results as of: 6/30/2017

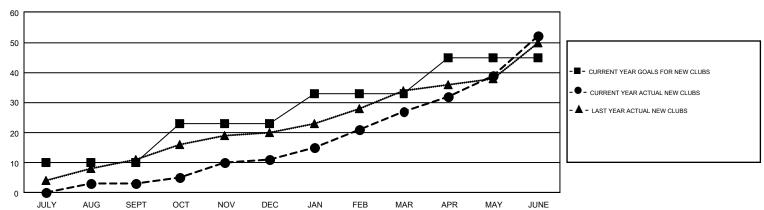
REPORT DOES NOT INCLUDE CLUBS IN UNDISTRICTED AREAS.

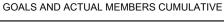
GMT Constitutional Area 5, Group F

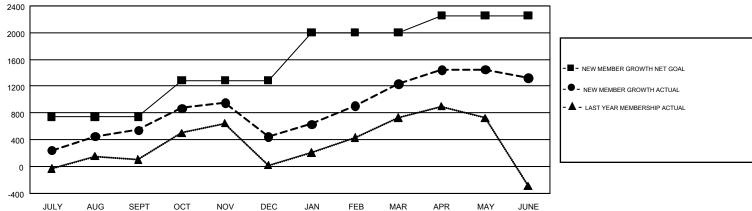
OPEN

Clubs				Members				
	RESULTS FO	R 2016-2017		RESULTS FOR 2016-2017				
QUARTER	NEW CLUB GOAL	NEW CLUBS	DROPPED CLUBS	QUARTER	NEW MEMBER GROWTH NET GOAL (not reinstated or transfers)	NEW MEMBER GROWTH ACTUAL (not reinstated or transfers)	DROPPED MEMBERS ACTUAL (including transfers)	
JULY/AUG/SEPT	10	3	6	JULY/AUG/SEPT	742	1,229	682	
OCT/NOV/DEC	13	8	24	OCT/NOV/DEC	544	945	1,049	
JAN/FEB/MAR	10	16	5	JAN/FEB/MAR	717	1,225	430	
APR/MAY/JUNE	12	25	28	APR/MAY/JUNE	252	2,158	2,073	

GOALS AND ACTUAL NEW CLUBS CUMULATIVE







DROPPED CLUBS: 63		606 CLUBS OF 797 ADDED 1 OR MORE NEW MEMBERS	GENDER DISTRIBUTION MALE 13,835 (59.29%)		
DROPPED MEMBERS			FEMALE	9,500 (40.71%)	
DECEASED CLUB CANCELLED OTHER	83 1,143 3,007	CLICK HERE FOR CUMULATIVE MEMBERSHIP DATA	TOTAL FAMILY UNIT MEMBERS FAMILY MEMBERS PAYING HALF DUES		5,099 2,941
TOTAL	4,233				